ZFS (on Linux)

use your disks in best possible ways

Dobrica Pavlinušić

http://blog.rot13.org

CUC sys.track 2013-10-21

What are we going to talk about?

- ZFS history
- Disks or SSD and for what?
- Installation
- Create pool, filesystem and/or block device
- ARC, L2ARC, ZIL
- snapshots, send/receive
- scrub, disk reliability (smart)
- tuning zfs
- downsides


ZFS history



- 2001 Development of ZFS started with two engineers at Sun Microsystems.
- 2005 Source code was released as part of OpenSolaris.
- 2006 Development of FUSE port for Linux started.
- 2007 Apple started porting ZFS to Mac OS X.
- 2008 A port to FreeBSD was released as part of FreeBSD 7.0.
- 2008 Development of a native Linux port started.
- 2009 Apple's ZFS project closed. The MacZFS project continued to develop the code.
- 2010 OpenSolaris was discontinued, the last release was forked. Further development of ZFS on Solaris was no longer open source.
- 2010 illumos was founded as the truly open source successor to OpenSolaris. Development of ZFS continued in the open. Ports of ZFS to other platforms continued porting upstream changes from illumos.
- 2012 Feature flags were introduced to replace legacy on-disk version numbers, enabling easier distributed evolution of the ZFS on-disk format to support new features.
- 2013 Alongside the stable version of MacZFS, ZFS-OSX used ZFS on Linux as a basis for the next generation of MacZFS.
- 2013 The first stable release of ZFS on Linux.
- 2013 Official announcement of the OpenZFS project.

Terminology

- COW copy on write
 - doesn't modify data in-place on disk
- checksums protect data integrity
- vdev disks with redundancy
- pool collection of vdevs with fs or block dev
- slog sync log to improve COW performance
- arc RAM based cache (ECC memory recommended)
- I2arc disk/SSD cache for arc spill over



Disks or SSD?

- ZFS is designed to use rotating platters to store data and RAM/SSD for speedup
- Use JBOD disks and non-RAID controllers!
- Use disks which have fast error reporting (older WD green with firmware upgrade)
- SSD with capacitors required for SLOG or VDEVs if you care about your data!
- ZoL doesn't use TRIM (sigh!) overprovision SSD for durability (80% capacity for vdev, 10% for SLOG)

Which kernel?

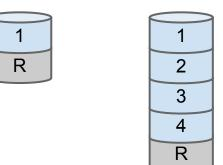
- x86_64 (for i386 use zfs-fuse ;-), 32-bit ARM support under development (for NAS boxes)
- 3.2.0 (wheezy) or later
- Voluntary Kernel Preemption

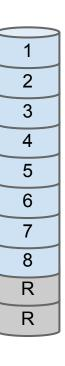
arh-hw:~# grep CONFIG_PREEMPT_VOLUNTARY /boot/config-3.2.0-4-amd64 CONFIG_PREEMPT_VOLUNTARY=y

- http://zfsonlinux.org/debian.html
 - DKMS, in Debian experimental
- ZFS CDDL incompatible with GPLv2 it will be out-of-tree forever!

ZFS redundancy options

- vdev
 - mirror
 - RAIDZ1
 - o RAIDZ2
 - o RAIDZ3
- each pool can have multiple vdevs, ZFS will spread writes over them
- mirrors or 2ⁿ data+redundancy disks in single vdev for best performance





3

4

6

8

10

11

12

R

R

R

Create pool

```
zpool create -o ashift=12 tank
([raidz1-3] /dev/disk/by-id/...) ...
```

- ashift=12 (align to 4k boundary)
- You WILL NOT be able to shrink pool!
- use /dev/disk/by-id/ to create pool!

zpool history [-il] see what your pool did! use sparse files to create degraded pool

```
dd if=/dev/zero of=/zfs1 bs=1 count=1 seek=512G
zfs offline <pool> /zfs1
```

Create file system or volume

Turn compression on!

```
zfs set compression=lzo4 <pool|fs>
zfs create <pool>/fs
zfs create -V 512M <pool>/block/disk1
zfs set primarycache=none <pool>
```

- Don't use dedup, even devs don't like it :-)
 - ~500 bytes of memory per block, CPU overhead due to hashing, non-linear access to data
- You can have zfs pool inside zfs volume!

ARC, L2ARC - read cache

ARC uses ~50% of RAM available!

cat /proc/spl/kstat/zfs/arcstats or arcstat.pl

L2ARC - Any SSD is good enough for it, you might use /dev/zram for it to get compression! khugepaged eats 100% CPU?

echo 0 > /sys/kernel/mm/transparent_hugepage/khugepaged/defrag
echo never > /sys/kernel/mm/transparent_hugepage/defrag

Possible to use zram for L2ARC to get compression!

L2ARC headers must fit in ARC (RAM)!

ZIL - (sync)log - NOT write cache!

- put log on separate device!
- ZFS assumes it's fastest storage (battery backed RAM, SLC SDD, mirror it!)
- logbias = throughput
- sync = always if you have slog device!
- zil_slog_limit log/vdev target split
 - 1 Mb => idea is to keep slog always fast
- does NOT play nice with iSCSI write-back

snapshots

- Copy on write semantics (LVM isn't!)
 - Point in time view of filesystem
- Can be cloned to create writable copy
 - and promoted to master copy -> rollback!

zfs create filesystem@snapshot
zfs rollback filesystem@snapshot2
zfs list -t snapshots filesystem
zfs set snapdir=visible filesystem
zfs clone snapshot filesystem|volume
zfs diff snapshot snapshot|filesystem

zfs send/receive

- Snapshot filesystem or full pool
- Transfer (incremental) snapshot to another pool -> disaster recovery
 - this will uncompress your pool, have enough CPU!
- LVM snapshots, rsync and shell script from hell or snapshot manager
 - http://sysadmin-cookbook.rot13.org/#zfs
 - https://github.com/bassu/bzman
 - https://github.com/briner/dolly
 - https://code.google.com/p/zxfer/
- http://burp.grke.org/ librsync, VSS (Volume Shadow Copy Service) on Windows

Disk reliability

- Disks will fail! That's why we are using ZFS (or some RAID) in the first place!
- zpool scrub pool
 - at least weekly, that's what checksums are for!
 - if disk disappear during scrub, and comes back after reboot it will automatically resliver data

http://en.wikipedia.org/wiki/ZFS#Error_rates_in_hard_disks http://en.wikipedia.org/wiki/ZFS#Silent_data_corruption

tell kernel that device died:

echo 1 > /sys/block/<sdX>/device/delete

(not so)smart - better than nothing

- Lies, damn lies and smart counters! http://research.google.com/pubs/pub32774.html
- smartctl -t long /dev/sd? weekly!
 http://sysadmin-cookbook.rot13.org/#smart_test_relocate_pl
- Log output of all drives (and controllers!) and store it in git for easy git log -p http://sysadmin-cookbook.rot13.
 org/#dump_smart_sh
- Look out for write counters on SSD to early detect wearout
- Check error recovery with smartctl -l scterc /dev/sdx
 - newer disks disable that in firmware (sigh!)
- Relocate known bad sectors
 - http://sysadmin-cookbook.rot13.org/#smart_test_relocate_pl

IOPS - ZFS tuning - zpool iostat -v

- mirrors
 - always faster than any RAID (1-disk perf!)
 - read-only load which doesn't fit in ARC
- RDBMS tune recordsize, logbias, primarycache=metadata

You shouldn't need to tune zfs, but...

```
cat /etc/modprobe.d/zfs.conf
options zfs zfs_nocacheflush=1 zfs_arc_max=154618822656 zfs_arc_min=1073741824
```

meta-data heavy workloads (rsync)

- increase /sys/module/zfs/parameters/zfs_arc_meta_{limit,prune}
- zfs set primarycache=metadata <fileystem>

ZFS downsides

- out-of-kernel due to CDDL
 - DKMS and distribution supports mitigate this
- performance not main goal
 - xfs is still fastest Linux fs, run it on RAID!
- not ready for SSD pools without TRIM
- doesn't support shrinking of pool
- you can't remove dedup metadata
- doesn't have rebalance (as btrfs does)
 - zfs send/receive as workaround
- storage appliance model due to memory usage vs mixed workload servers
 - doesn't support O_DIRECT -> double buffering

References

- OpenZFS web site http://open-zfs.org/
- zfs-discuss mailing list http://zfsonlinux.org/lists.html
- ZFS on Linux / OpenZFS presentation http://events.
 linuxfoundation.org/sites/events/files/slides/OpenZFS%
 20-%20LinuxCon 0.pdf
- How disks fail http://blog.backblaze.
 com/2013/11/12/how-long-do-disk-drives-last/
- Understanding the Robustness of SSDs under Power Fault https://www.usenix.
 - org/system/files/conference/fast13/fast13-final80.pdf
- zxfer http://forums.freebsd.org/showthread.php?t=24113



http://bit.ly/cuc2013-zfs